



M4/M8









Wall-mounted











M series LED controller is compatible with 8 kinds remotes of different function (patent technology) . which means using one receiver could experience single color/CT dimming, RGB/RGBW adjustment to meet customers' different lighting requirements. With the RF remote, speed/brightness adjustment. customise color and lighting changing modes selection could all be achieved

1

1. Parameter:

Remote(RGBW):

Model: M4/M8

Working Voltage: 3V DC(battery CR2032)

• Working Frequency: 433.92MHz

• Remote Distance: 30m

• Working Temp.: -30°C~55°C

Weight(N.W.): 42g

CV Receiver (RGBW):

Model: M4-5A

• Input Voltage: 5~24V DC

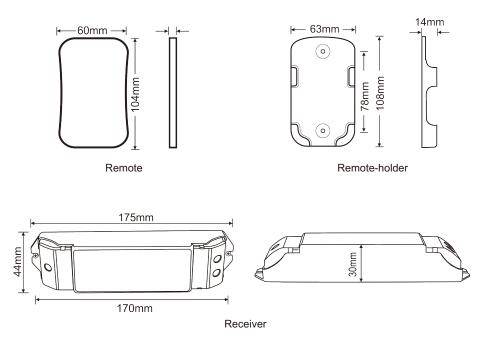
• Max Current Load: 5A×4CH Max 20A

Max Output Power: 100W/240W/480W(5V/12V/24V)

• Working Temp.: -30°C~55°C

• Weight(N.W.): 125g

2. Product Size:



3. The Learning ID Method of Remote Control:

Remote control has been matched to the receiver before leave factory, if deleted accidentally, you can learn ID as follow.

Learning ID: Short press ID learning button on the M4-5A receiver, the running light is on, then press any key on the M4/M8 remote control, the running light flashes several times, activated.

Cancel ID: Long press ID learning button on the M4-5A receiver for 5 seconds.

Attn: one receiver can be matched with max 10 same or different kinds remote.

4. Operating Instruction for Receiver:



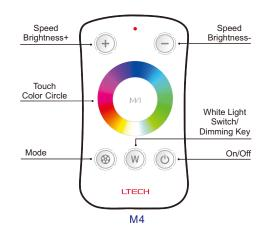
2 www.ltechonline.com





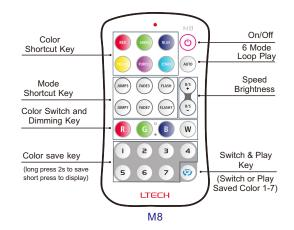
5. Operating Instruction for Remote Control:

Sleep Mode: the M4 remote goes on a standby mode to save power when not in use for 30s. press any key to continue.



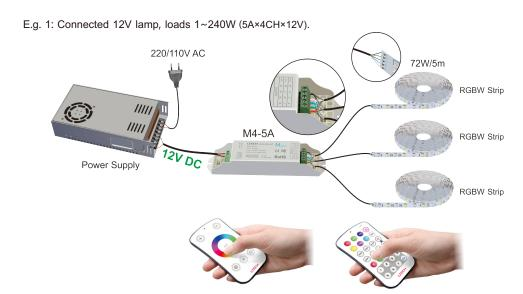
M4 Changing Mode Table

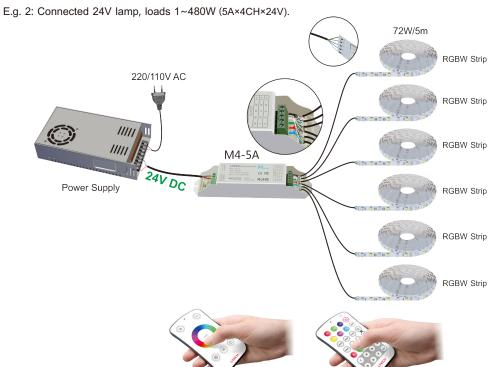
No.	Mode	Instrutcion	No.	Mode	Instrutcion
1	Static Red	Brightness Adjustable	7	Static White	Brightness Adjustable
2	Static Green	Brightness Adjustable	8	RGB Skipping	Speed/Brightness Adjustable
3	Static Blue	Brightness Adjustable	9	7 Colors Skipping	Speed/Brightness Adjustable
4	Static Yellow	Brightness Adjustable	10	RGB Color Smooth	Speed/Brightness Adjustable
5	Static Purple	Brightness Adjustable	11	Full-color Smooth	Speed/Brightness Adjustable
6	Static Cyan	Brightness Adjustable	12	Static Black	White light can be turn/off and adjusted



3

6. Wiring Diagram:





www.ltechonline.com 4 Update Time : 2016.08.09